

1001 NW 111 Avenue • Miami, Florida 33172 Phone: 305.470.5757 • Fax: 305.470.5832



95 Express Monthly Operations Report – April 2017

95 Express currently has three dynamically-priced tolling segments in each direction. Segment 1 is in Miami-Dade County from just north of SR 836 to the Golden Glades Interchange (SR 826/Florida's Turnpike). Segment 2 is also in Miami-Dade County from north of the Golden Glades Interchange to just south of Ives Dairy Road. Segment 3 is in Broward County from Hallandale Beach Boulevard to Broward Boulevard with access from/to I-595 via the Stirling Road express lanes ingress/egress.

April 2017 Statistics		Segment 1 (7 miles)			Segment 2 (1 mile)			Segment 3		(4 miles)			
		1S		1N		25		2N		3S		3N	
Trips (vehicles)													
- ITD Trips**	77	,658,373	83,	073,901		4,762,193	4	,009,893	4	1,018,740	Ξ	3,638,082	
- FY 2016-2017 Total Trips	9	,631,193	8,	914,668		4,762,193	4	,009,893	4	1,018,740	3	3,638,082	
- FY 2016-2017 Average Monthly Trips		963,119		891,467		680,313		572,842		574,106		519,726	
- Total Trips for Month	1	926,364	1	870,212	4	673,481	1	544,229	1	572,368	1	492,578	
- FY 2016-2017 Average Exempt Monthly Trips	<u> </u>	37,216		35,219		21,796		19,146		15,856		13,426	
- Total Exempt Trips for Month	1	36,906	1	35,417	1	22,572	1	19,965	1	17,028	1	13,952	
Revenue													
- ITD Revenue**	\$ 76	,468,424	\$ 94,	609,404	\$	2,366,244	\$ 1	,619,761	\$ 1	1,632,349	\$ 1	1,632,349	
- FY 2016-2017 Revenue		,144,375		432,720	\$	2,366,244		,619,761		1,632,349		3,264,699	
- Total Revenue for Month		,331,720	\$ 1,	774,229	\$	327,859	\$	241,328	\$	253,536	\$	218,751	
Tolls													
- Range Charged for Month	\$0.00 - \$10.50		\$0.00 - \$10.50		\$0.00 - \$3.00		\$0.00 - \$3.00		\$0.00 - \$0.50		\$0.00 - \$0.50		
- Average Weekday	\$	\$1.85		\$2.78		\$0.54		\$0.48		\$0.48		\$0.47	
- Average Peak Period*	\$3.00		\$7.02		\$0.69		\$0.46		\$0.46		\$0.47		
- Average Weekend	\$	\$0.76		\$0.55		\$0.49		\$0.49		\$0.49		\$0.49	
- Average Off Peak	\$1.42		\$1	\$1.59		\$0.51		\$0.48		\$0.48		\$0.47	
- 85th Percentile	\$:	\$3.50		\$7.00		\$0.50		\$0.50		\$0.50		\$0.50	
Volume (vehicles)													
- FY 2016-2017 Average Weekday		34,833		31,957		24,735		20,787		21,887		19,694	
- Average Weekday for Month	1	34,910	1	33,359	1	25,071	1	20,951	1	23,308	1	21,174	
- FY 2016-2017 Average Peak Period*		9,115		7,419		5,068		4,774		4,247		4,661	
- Average Peak Period* for Month	1	9,280	1	7,874	4	5,011	1	4,910	1	4,407	1	4,970	
Speed (mph) (EL Target ≥ 45 mph)	EL	LL	EL	LL	Е	L LL	EL	LL	EL	LL	EL	LL	
- FY 2016-2017 Average Weekday	64	56	64	57	6	5 61	66	59	69	63	66	60	
- Average Weekday for Month	61	57	64	59	6	5 61	66	58	68	63	71	63	
- FY 2016-2017 Average Peak Period*	56	40	45	27	4	5 54	63	56	68	61	65	47	
- Average Peak Period* for Month	55	42	49	31	5	2 57	65	57	67	61	71	58	
ITD Average Operated Above 45 MPH		99.6%		97.9%		94.9%		99.8%		99.9%		99.8%	
FY 2016-2017 Avg. Operated Above 45 MPH		99.0%		94.7%		94.9%		99.8%		99.9%		99.8%	
Operated Above 45 MPH for Month	1	99.2%	1	95.4%	1	96.7%	1	99.9%	1	99.8%	1	99.96%	
Remained Open to Motorists during Month		74.9%		77.9%		99.6%		96.7%		96.5%		89.8%	
Closed due to Planned Construction		22.5%		19.9%		0.2%		3.2%		3.0%		9.6%	
Closed due to Non-recurring Events (<5% Target)		2.6%		2.2%		0.2%		0.1%		0.5%		0.6%	
Increase/Decrease vs. Fiscal Year (FY) Aver	age	e				Bold = Current Month's Values							

1 Increase/Decrease vs. Fiscal Year (FY) Average

Bold = Current Month's Values

EL (Express Lanes); LL (Local Lanes); ITD (Inception to Date); FY (Fiscal Year); *Peak Period = 6-9 AM (Southbound) and 4-7 PM (Northbound) **1N Commenced Tolling on 12/5/2008; 1S on 1/15/2010; 2N, 2S, 3N and 3S on 10/16/2016

All data shown is based on best available information at time of report.

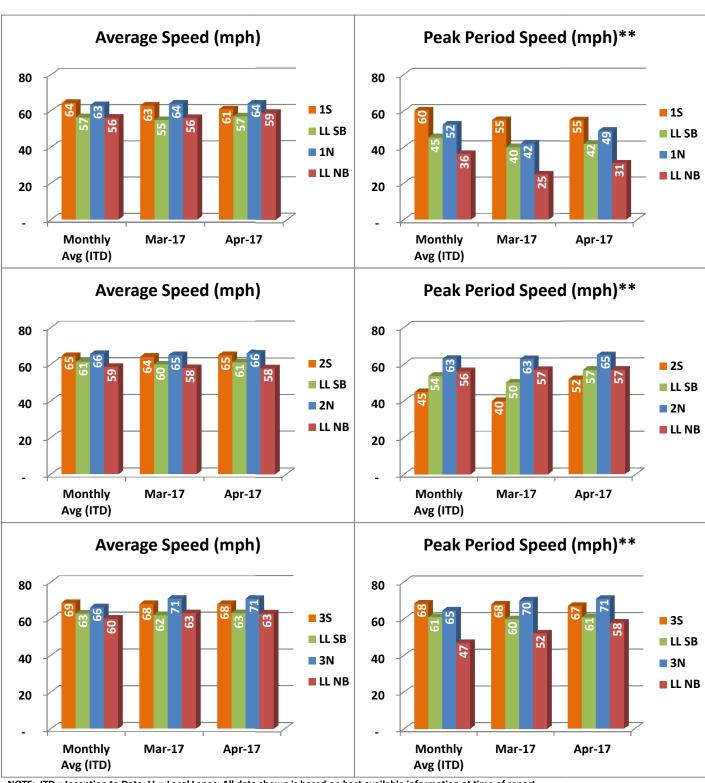


1001 NW 111 Avenue • Miami, Florida 33172 Phone: 305.470.5757 • Fax: 305.470.5832



Operations/Traffic Statistics - Speed Data

** Peak Period is defined as 6-9 AM (southbound) and 4-7 PM (northbound).



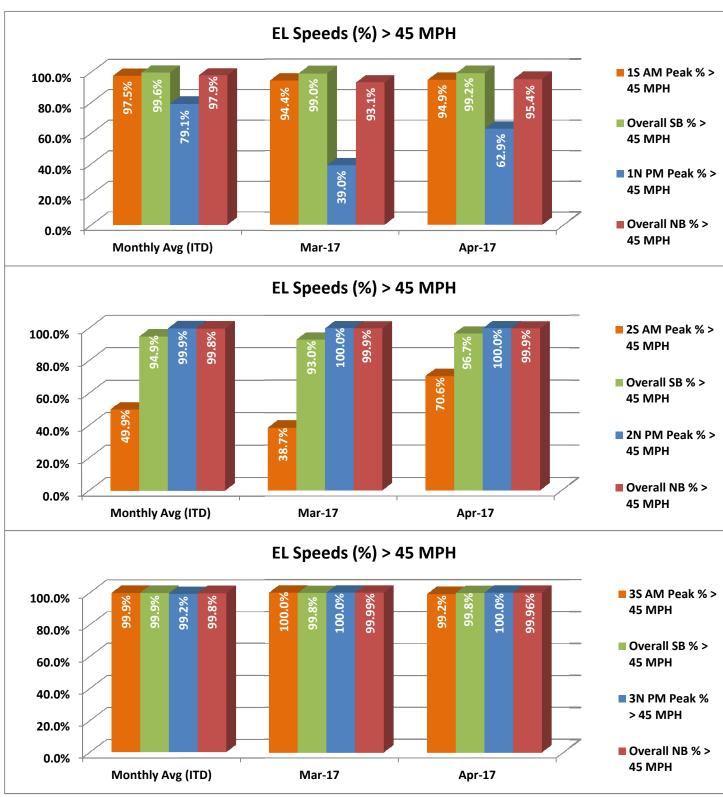
NOTE: ITD = Inception to Date; LL = Local Lanes; All data shown is based on best available information at time of report.

1001 NW 111 Avenue • Miami, Florida 33172 Phone: 305.470.5757 • Fax: 305.470.5832



Operations/Traffic Statistics - Speed Data

** Peak Period is defined as 6-9 AM (southbound) and 4-7 PM (northbound).



NOTE: ITD = Inception to Date; EL = Express Lanes; SB = Southbound; NB = Northbound; All data shown is based on best available information at time of report.

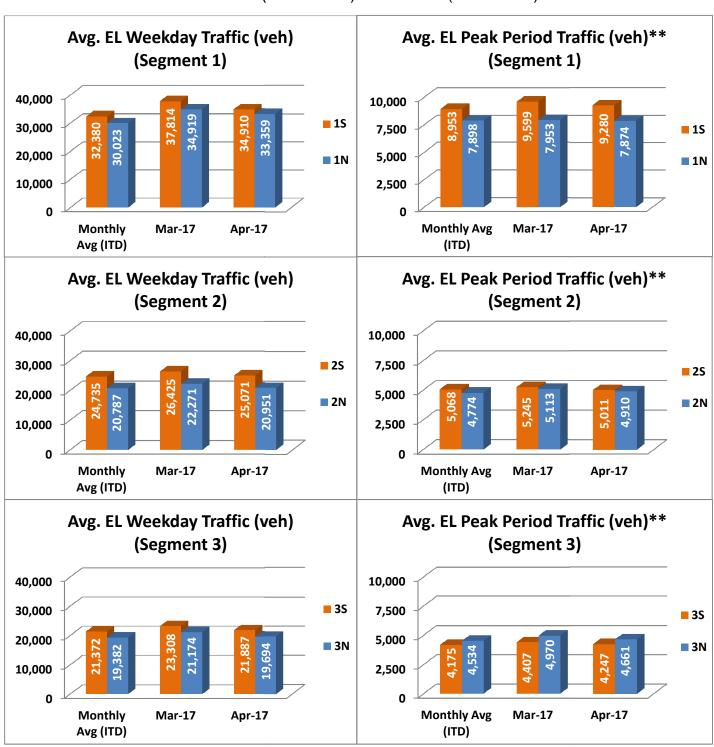


1001 NW 111 Avenue • Miami, Florida 33172 Phone: 305.470.5757 • Fax: 305.470.5832



Operations/Traffic Statistics - Volume Data

** Peak Period is defined as 6-9 AM (southbound) and 4-7 PM (northbound).



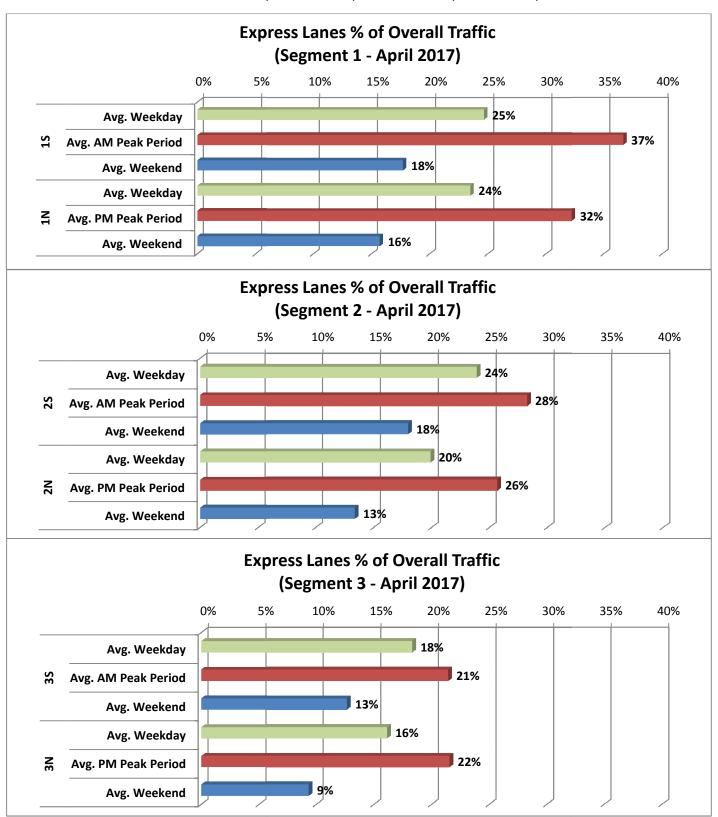
NOTE: ITD = Inception to Date

1001 NW 111 Avenue • Miami, Florida 33172 Phone: 305.470.5757 • Fax: 305.470.5832



Operations/Traffic Statistics - Volume Data

** Peak Period is defined as 6-9 AM (southbound) and 4-7 PM (northbound).



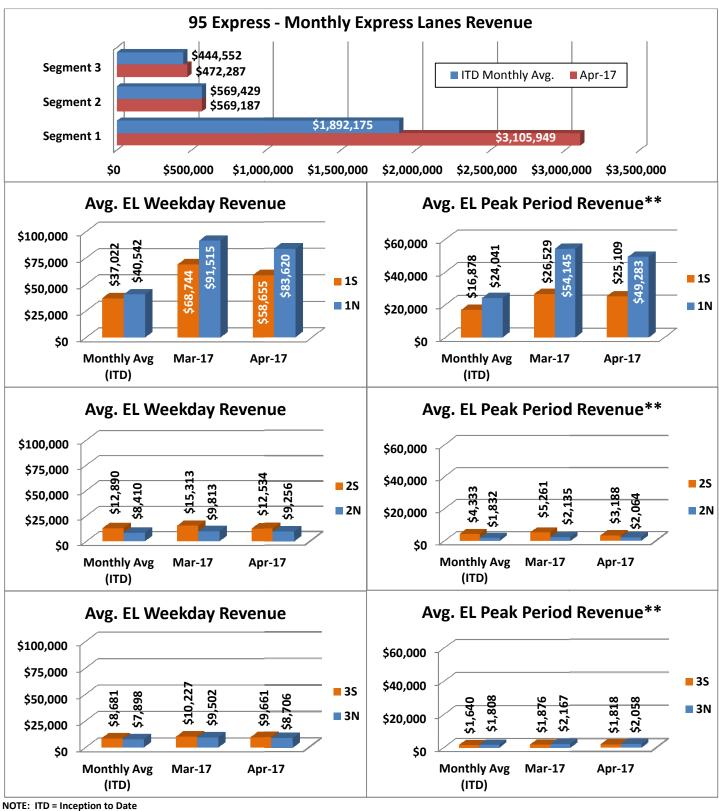
MENT OF TRANSPORTATION - DISTRICT VI SYSTEMS MANAGEMENT & OPERATIONS (TSM&O)

111 Avenue • Miami, Florida 33172 Phone: 305.470.5757 • Fax: 305.470.5832



Revenue Statistics

** Peak Period is defined as 6-9 AM (southbound) and 4-7 PM (northbound).

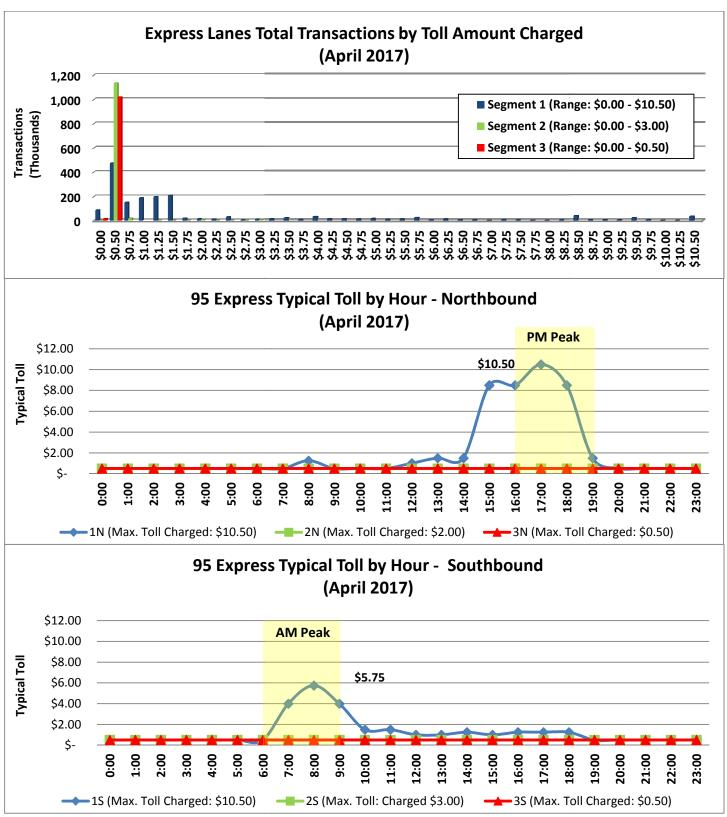


FLORIDA DEPARTMENT OF TRANSPORTATION - DISTRICT VI

1001 NW 111 Avenue • Miami, Florida 33172 Phone: 305.470.5757 • Fax: 305.470.5832



Tolls Statistics



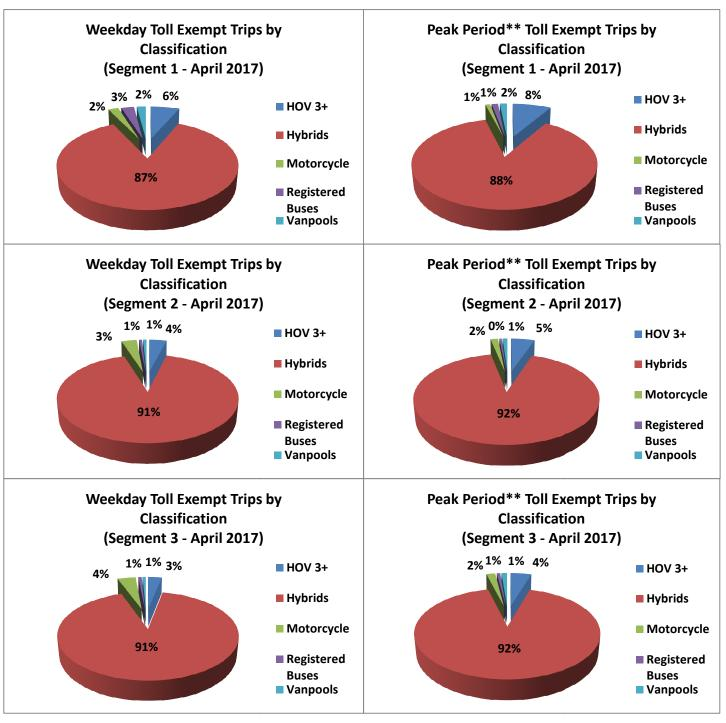
NOTE: Typical Toll represents the toll charged most frequently for each hour shown.

1001 NW 111 Avenue • Miami, Florida 33172 Phone: 305.470.5757 • Fax: 305.470.5832



Registrations—Toll Exempt Trips

The total exempt vehicle registrations increased to 9,157 through April 2017. Hybrids comprise 45% of the total registrations, while High Occupancy Vehicles (HOV) like 3+ carpools, vanpools and transit comprised the other 55%. The Weekday Toll Exempt Trips and Peak Period Toll Exempt Trips for this month are shown by classification below for each segment. On average, 51% of all Hybrid trips occurred during the Peak Periods for April 2017.



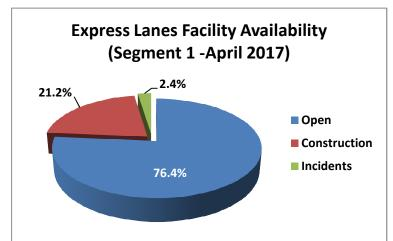
NOTE: **Peak Period is defined as 6-9 AM (southbound) and 4-7 PM (northbound).



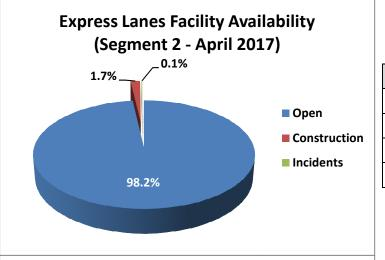
1001 NW 111 Avenue • Miami, Florida 33172 Phone: 305.470.5757 • Fax: 305.470.5832



Facility Availability



38
8.0
65
32



Segment 2 (1 mile)		
Amount Closed due to Construction		
Average Time Closed (hours):		
Amount Closed due to Incident		
Average Time Closed (minutes):		

Express Lanes Facility Availability (Segment 3 - April 2017)					
93.1%	OpenConstructionIncidents				

Segment 3 (4 miles)	
Amount Closed due to Construction	
Average Time Closed (hours):	
Amount Closed due to Incident	
Average Time Closed (minutes):	30

Note: Data shown is for combined directions.